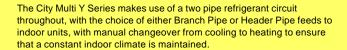


PUHY-P250YJM-A

Standard Y Series 10hp Outdoor Unit

R410A Heat Pump







Pictures not to scale

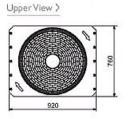
Product Details

PUHY-P250YJM-A	
Capacity (kW):	
Heating (Nominal)	31.5
Cooling (Nominal)	28.0
Heating (UK)	31.5
Cooling (UK)	26.6
Power Input (kW) Heating (Nominal)	7.34
Power Input (kW) Cooling (Nominal)	7.4
Power Input (kW) Heating (UK)	9.25
Power Input (kW) Cooling (UK)	4.26
Max No. of Connectable Indoor Units	21
Airflow(m3/min)	170
Noise (dBA)	58
Width - mm	920
Depth - mm	760
Height - mm	1710
Weight - kg	200
Electrical Supply	380-415v, 50Hz
Phase	3
Mains Cable No. Cores	4 + earth
Starting Current (A)	8
Running Current (A) - Heating	11.3
Running Current (A) - Cooling	11.4
Fuse Rating (BS88) - HRC (A)	20

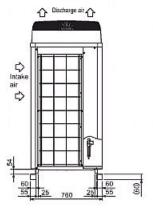
Piping Restrictions	
Total Piping Length (m)	1000
Furthest Piping Length (m)	165
Furthest Piping Length after 1st Branch (m)	40
Between Indoor and Outdoor Units - Height (m)	50
Between Indoor and Indoor Units - Height (m)	15

Dimension

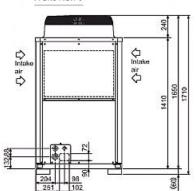
PUHY-P250YJM-A



Front View)



Side View >





Tel:

Fax:

Telephone: 01707 282880

Email: air.conditioning@meuk.mee.com Website: http://www.mitsubishielectric.co.uk/aircon

Mitsubishi Electric reserves the right to make any variation in technical specification to the equipment described, or to withdraw or replace products without prior notification or public announcement.



